

# SOP For New Account Opening (PRAN) Under Corporate NPS

## For Corporate Registered with KFintech CRA through HDFC Pension POP



This document gives you a step by step description on how to register for new NPS Account on Life99.in by HDFC Pension, in case your corporate is associated with KFintech CRA through HDFC Pension POP.

#### Important points to be taken care of by employee before starting the process

- 1. You have a choice to get the KYC fetched from CKYC repository or Aadhaar data base so that you do not need to send any KYC document to us.
- 2. In case you opt for KYC from Aadhaar data base, please ensure that your mobile number is linked with your Aadhaar number.
- 3. Documents that are required to be uploaded during the process are as shown below. Please keep these handy to expedite the process.
  - a. Copy of your Cancelled Cheque (with your name printed) / Bank Passbook in \*.jpeg/ \*.jpg/ \*.png format having file size between 4KB 5MB
  - b. Specimen signature (you can sign on a white blank paper and take the photo) in \*.jpeg/ \*.jpg/ \*.png format having file size between 4KB 2MB
- 4. After PRAN is generated, employees should reach out to your company HR for authorizing the application for mapping your account to Corporate NPS. This is to ensure that your employer contribution can be deposited in your NPS account

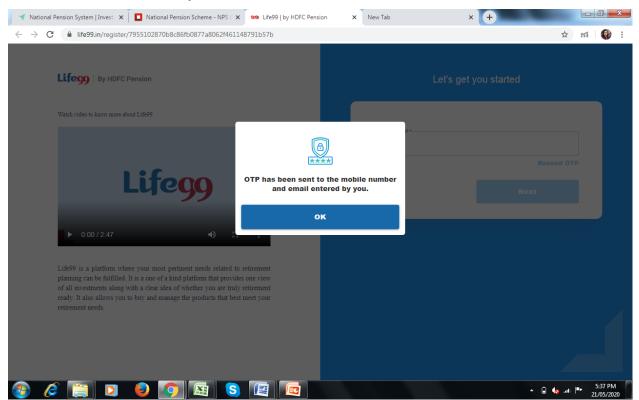
<u>Please note that this SOP is applicable for Corporates which are registerd for HDFC</u> <u>Pension in house journey. Where the employee is directed to KFintech CRA portal for</u> <u>NPS account opening, please refer the other SOP.</u>



1. Click on the unique link provided by your HR / HPMC RM to start the regitration. Below screen shall open

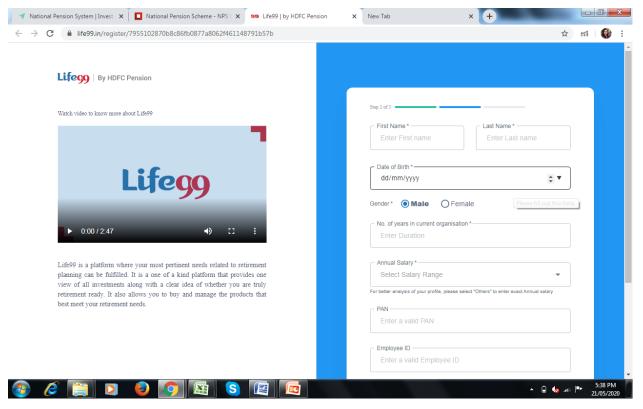
🕐 National Pension System (2nver) 🗙 🔲 National Pension Scheme - NPS 🗙 😎 U/e99 ( by HOPC Pension	× New Tab	× +		1000	X
→ C  ide99.in/vegistet/795510287058c866b0877a8062H61148791b57b			¢	ជា	0
Lifegg By HDFC Pension		Let's get you started			
Which video to know more about Life99	Dig ( ef)				
Life <mark>99</mark>	Noble Number *-			]	
► 0.00/2.47		Next		l	
Life99 is a platform where your most pertainent needs related to retirement planning can be fulfilled. It is a one of a kind platform that provides one view of all investments along with a clear idea of whether you are truly retirement ready. It also allows you to buy and manage the products that best meet your retirement needs.					
6 📰 🛛 🜒 🛐 🖪 🕒 🔯	1000		2 <b>4</b> 0 - 1		36 PM

### 2. OTP shall be sent to your mobile no and email ID





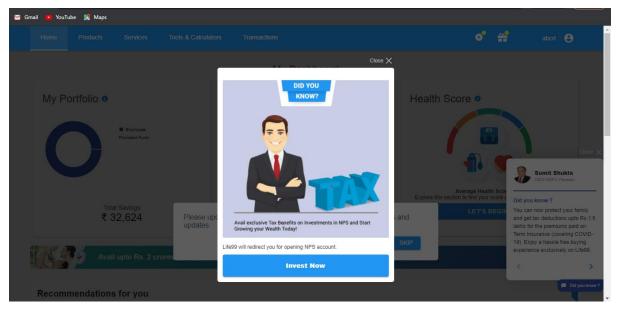
3. Upon entering the OTP below screen shall appear. Fill the details to proceed further



#### 4. Complete the registration process by creating a password

C 🔒 life99.in/register/7955102870b8c86fb0877a8062f461148791b57b		☆ 約 97
Watch video to know more about Life99	Step 3 of 3	-
	Set Password *	Ø
Lifegg	Confirm Password *	Ø
	<ul> <li>I accept the Terms &amp; Conditions, Pri Disclaimers of HDFC Pension.</li> </ul>	vacy Policy & Legal
▶ 0:00/2:47 <	Password Policy Minimum length of 8 characters and Maximum Password must start with an alphabet At least 1 Upper-case Alphabet	length of 16 characters
Life99 is a platform where your most pertinent needs related to retirement planning can be fulfilled. It is a one of a kind platform that provides one view of all investments along with a clear idea of whether you are truly retirement ready. It also allows you to buy and manage the products that	At least 1 Lower-case Alphabet     At least 1 Number     At least 1 Special Character	
best meet your retirement needs.		Submit





5. Upon you will see the following screen. Click on "Invest Now" tab

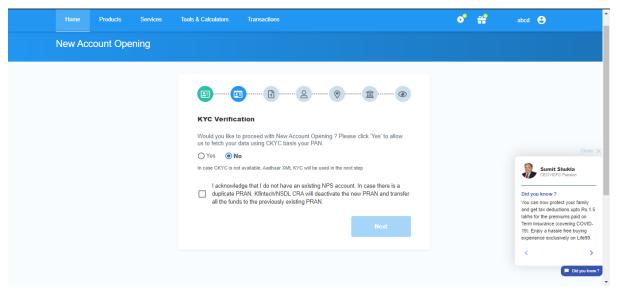
6. You will be directed to the PAN Screen. Based on the PAN details entered, system will check whether there is any pre-existing PRAN

Home	Products	Services	Tools & Calculators	Transactions			0	÷	abcd
New Acc	ount Oper	ning							
			Enter PAN De Your PAN * Enter Your PAN Based on your PAN   accept all Disclaimer: Lde99 ; or disclose your Pe	N I, we will check whether there i I FATCA Declaration and T and HDFC Pension reserves th resonal Information including ve either reasonable or necessar	is any pre-existing PRAN Terms & Conditions he right (and you expressly aut ended kr/C in its ded discreto ny for the services to be provide	Where to find PAN?			State       State         St

Please note: Another way of navigating to the NPS buying screens after logging into Life99 is via Products option (top Menubar) -> Pension -> National Pension System -> Click on Buy Now button



7. Basis your PAN# system shall check if you have existing NPS account. If not, you shall be moved to below screen to initiate new PRAN generation.



You need to choose between 2 KYC options – CKYC based or Aadhaar based. If you choose CKYC based, you need to write your DOB to get your KYC fetched from CKYC repository.

	Home	Products	Services	Tools & Calculators	Transactions	• ₽	abcd 😫	-
N	lew Acc	ount Ope	ning					
					۵····· ۵···· ۵···· ۵···· ۵·			
				KYC Verifica	ation			
					o proceed with New Account Opening ? Please click 'Yes' to allow data using CKYC basis your PAN.			
				• Yes	lo ot available. Aadhaar XML KYC will be used in the next step			
				Date of Birth * -				
				25/06/1997				
				duplicate F	rdge that I do not have an existing NPS account. In case there is a PRAN, KlintechNSDL CRA will deactivate the new PRAN and transfer ds to the previously existing PRAN.			
					Next			Did you know ?

Please Note:

• If the KYC fails from CKYC, you can move to Aadhaar based KYC



9. Accept terms and conditions to proceed with Aadhaar based KYC as shown in below screen

						0	abcd 😫	
Disclaimer: \	Your investmen	t details for pro	Aadha Aadha Enter	Aadhaar-based Paperless Offline KYC Verification  Keep your Aadhaar Card handy No data leaves your phone Secure isolated sandboxed environment Complete privacy protection with multi-level security Your Aadhaar Number is not shared/stored anywhere UIDAI and RBI approved process I hereby declare that I am sharing my Aadhaar details with HDFC Pension Management Company Ltd for processing my request related to my NPS Account opening. J give my express consent to HDFC Pension Management Company Ltd, to process and the VDFC Pension Management Company Ltd, to process and werify my Aadhaar data in a manner prescribed under law. Iam sharing my Aadhaar details on my own volition and free will and HDFC Pension Management Company Ltd, has not mandated or forced me to disclose my Aadhaar details I hereby give my consent to HDFC Pension to process				
Quick I ir	nks				Contact Us			Did you know?
	113.53							

10. Write your Aadhaar# and CAPCHA in the screen

Home	Products	Services	Tools & Calculators Transactions			• 👬	abcd 🙁	
			Aadhaar-based Paperless Of Aadhaar Number * 545899457503 Enter Captcha * Y2Miuj You have only 3 attempts for Aadhaar ba	fline KYC Verification Y2 Mg u ased Offline KYC Verification	ntinue			
			Lifegg	By HDFC			(	Did you know ?

Please note once the captcha has been entered, user shall receive an OTP on his/herAadhaar – linked mobile number



11. Write the OTP received on your mobile number linked with your Aadhaar and write any random 4 – digit Share Code.

Home	Products	Services	Tools & Calculators	Transactions		• 🗳	abcd 😩	*
			Aadhaar-ba Enter 6-Digil OTP 0TP * 455617] Share Code * - 2525 © Create a 4 dig	I Share Code. This Share code is the password used to secure you gip Share Code. This Share code is the password used to secure you gip Share Code. This Share code is the password used to secure you gip Share Code. This Share code is the password used to secure you gip Share Code. This Share code is the password used to secure you gip Share Code. This Share code is the password used to secure you gip Share Code. This Share code is the password used to secure you gip Share Code. This Share code is the password used to secure you gip Share Code. This Share code is the password used to secure you gip Share Code. This Share code is the password used to secure you gip Share Code. This Share code is the password used to secure you gip Share Code. This Share code is the password used to secure you gip Share Code. This Share code is the password used to secure you gip Share Code. This Share code is the password used to secure you gip Share Code. This Share code is the password used to secure you gip Share Code. This Share code is the password used to secure you gip Share Code. This Share code is the password used to secure you gip Share Code. This Share code is the password used to secure you gip Share Code. This Share code is the password used to secure you gip Share Code. This Share code is the password used to secure you gip Share Code. This Share code is the password used to secure you gip Share Code. This Share code is the password used to secure you gip Share Code. This Share code is the password used to secure you gip Share Code. This Share code is the password used to secure you gip Share Code. This Share code is the password used to secure you gip Share Code. This Share code is the password used to secure you gip Share Code. This Share code is the password used to secure you gip Share Code. This Share code is the password used to secure you gip Share Code. This Share code is the password used to secure you gip Share Code. This Share code is the password used to secure you gip Share Code. This Share code is th				
				Back	Next			
							c	Did you know ?

12. On succesful KYC from Aadhaar, below screen shall appear

Home	Products	Services	Tools & Calculators Transactions	0	÷	abcd 🙁	
			L				
			Your voluntary submission of XML generated through UIDAI towards KYC compliant is successful. Click on Next to proceed.				
			Next				
			LUCOS By PENSION				Did you know ?
Disclaimer	Your investment	details for pr	KYC compliant is successful. Click on Next to proceed.				a



13. Upload your specimen signature

Products	Services	Tools & Calculators	Transactions			0	#	abcd 🕒	
count Ope	ening								
		Upload Sign	]		··· â····· @				
			Signatur Size: 2KB-5MB Supported						
		See Upload C							
			Back	k	Save & Next			(	Did you know ?

14. Fill in Basic & Employment Details as below.

Home Produc	ts Services	Tools & Calculators Transactions		• # ⊖	<b>^</b>
		BB8	g		
		Basic Details Please confirm your details below & click or	n "Next"		
		Are you a resident of India	Yes 🔵 No		
			Yes No (optional) Last Neme *		
		Your Date of Birth* Gender* 25/06/1997	~		
		Single +			
		9810670914	Linal * girtepadte2209@gmail.com		
		Father's Name * Enter Father's Name	- Mother's Name Enter Mother's Name		
		Name to be printed on PTGAN      S Father's Name      Mother's Name	10		
		Do you wish to have a			
		e-PRAN Kit     e-PRAN card will be sent to you on your regit	Game amail D		
		Physical PRAN kit     PHAN card will be deliverd to your communit	iselion addresses		
		NA			
		Date of Joining*	Date of Statisment *		
		Coopelional Dutaits * Government Employee			
		<ol> <li>Please note HDFC Pleasion presumes that conto owned by you. We advise that you use a contact in or your bank account. HDFC Pleasen and LHE 59 or beneficianted annuel.</li> </ol>			Chipminer?

Please note that details fetched from Aadhaar or CKYC will not be editable.



Home	Products	Services	Tools & Calculators	Transactions			• 😤	abcd 🕒	*
				)6					
			Investment	Details					
			Nomin	ee	Scheme	Bank			
			Nominee Name *						_
			Relationship * -		ate of Birth *	Percentage Share *			_
			Nominee Address D						_
						Remove Nominee			
						+Add Nominee			
					Back	Save & Next			Did you know ?

15. fill Nominee details - you can have 3 nominee for your NPS account



16. Fill the Scheme Preference details

	Tools & Calculations Transactions	🕒 tata 😫 🗿
Additional Provident System		
New Account Opening		
	<b>[][][][][]</b> @	
	Investment Details	
	Novrinee Scheme Rank	
	Finales Fund Manager * HDFC Panalos Fund +	
	Terr all hard performances	
	Auto  OAdive	
	Agreeive     Moderate     Consecutive	
	<ul> <li>Lopely NYA Repoly RNA Repoly RNA</li> <li>Cons Results (FFA Cons Results RNA Repoly RPA Repoly RPA Repoly RPA Repol</li></ul>	
	Corporate Detain, 1976. Corporate Detain, 1976. Corporate Detain, 1976.	
	What percentage of your lastic-salary should your employee contribute to your MPR assumed, atobacting marrilly from your salary ?	
	5 II. III.	
	Vindel you like to make a pre-seried accelerative to the assumed to tax. Yes: No Investive, over and above the sequence metricadure?	
	Ves Beeds.	
	The Annual "	
	atheniyyy E	
	Until Cancelled	
	30° Date for all balance installements.	
	Sth of month 15th of month 25th of month	
	- Aufterstandson Mesie"	
	Woods Shir?	
	Firewity surface but the modele mentary provided literation is same as regulatered with bank annuard members provided alarese. If difference modele rearders is segulatered with Rank Dern Nordy	
	spaker if with larsh lefters exploring MPR E mandate with over models method. All the details provided for NPR E Mandate are some an reasoned spatied my PRAN.	
	Denviry dealare that Laws the laws this Statustien of MPR and the anothing to be paid for the lawsaular for Ter 1 is how ny over Bach Associated and Foragh my legitimate suscess of hords.	
	The automated power for regulation of NPR E manufair will be shared on a mail to and/or malide	
	na provided fronte-alarae.	
	Dack Sever & New	

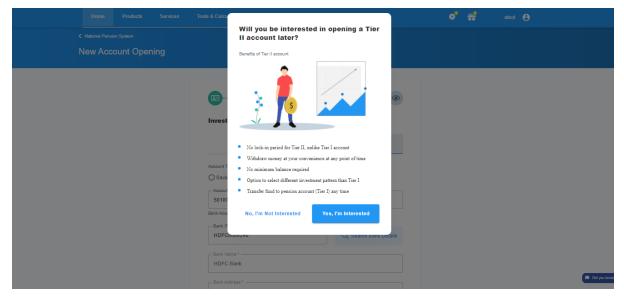


Home Products Services	Tools & Calculators Transactions of 🔐 abox
	<b>□···□···B···B···B···B</b> ··· <b>B</b> ···· <b>B</b> ··· <b>B</b> ···· <b>B</b> ····· <b>B</b> ···· <b>B</b> ····· <b>B</b> ···· <b>B</b> ···· <b>B</b> ···· <b>B</b> ···· <b>B</b> ····· <b>B</b> ···· <b>B</b> ···· <b>B</b> ····· <b>B</b> ···
	Investment Details
	Nominee Scheme Bank
	Account Type O Savings Account  O Current Account
	Account Number *
	Barik Account should be in your name.
	Bank PSC Code* HDFC0000240 Q Search Bank Details
	Bank Name* HDFC Bank
	Bank Address *
	SANDOZ HOUSE, DR. A.B.ROADWORLIMUMBAIMAHARASHTRA400 018
	Bank Pincode * Enter Bank Pincode
	To verify your bank account, please upload a cancelled oheque or passbock photo that has your name on IL. Name on bank proof should match your name on Aadhaan/PAN
	Cancelled Cheque     O Bank Passbook     O See Upload Guidelines
	Cancelled Cheque Photo Size: 2KB-5M5 Supported Format: apg., psg., pdf, .iff
	💩 Upload
	Diachelmer, You hereby declare that the contribution paid by you/on your bahaaf has been derived from legally declared and assessed accross of income. You understand that HDFC Pension has the right to perceive your frammale profile or afters the information with other government autorities. You further agrees that NHS match and that does you NHS account in cose I arm found violating the provisions of any leer initiating to prevention of money laundering.
	Baok Bave & Next

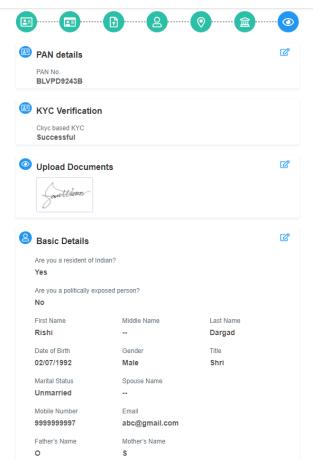
17. Fill the bank details and upload Cancelled Cheque / Bank Passbook



18. Below screen shall appear. If you want to open Tier 2 NPS account, you can click on "Yes", of click on "No, I am not Interested"



19. User will be shown Review Screen with all the details filled. User can click on the edit icon to make any necessary changes to the editable fields. User to click on "Submit" tab to complete the application





Name to be printed on PRAN Father's Name	Do you wish to have a E-pran Kit	
Employee ID 12345	Date of Joining 10/06/2011	Date of Retirement 02/07/2052
Occupational Details Private Sector	Occupational Name	
Address Details		
Plot/Room/Door/Block SUKHSANTI NAGAR JALNA	Area Mumbai	PIN Code 431203
Country India	State Maharashtra	City MUMBAI
Nominee Details		ď
Nominee Name	Relationship	Date of Birth
Hi Percentage Share	Friend	11/11/1991
100		
Plot/Room/Door/Block	Area	PIN Code
Sukhsanti Nagar Jalna	Mumbai	431203
Country	State	City
India	Maharashtra	Mumbai
Scheme Details Pension Fund Manager HDFC Pension Fund Investment Option	Moderate	œ
Auto	Equity - 50% Gov. Bonds - 20% Corporate Debts - 30%	
Percentage of your basic s NPS contribution? 5	salary would you like your emplo	yer to deduct every month as your
Would you like to make a p above the corporate contri <b>Yes</b>	personal contribution to the acco bution?	ount for tax purposes, over and
SIP Amount	SIP Frequency	Start Date
1000	Monthly	29/08/2021
End Date 13/11/2024	SIP Date 5th Of Month	Authentication Mode Net Banking
Bank Details		ď
Account Type	Account Number	Bank IFSC Code
Savings Account	1234455755645	ICIC0000020
Bank Name ICICI BANK	Branch Address Galleria Shopping Mall, Hiranandani Gardens, Powai, Mumbai. 400076	
Cancelled Cheque		
O Submit Applicat	tion?	
You will not be able to	edit details once you have s	submitted the Application
	Back	Submit



20. Upon submitting, 2 OTPs would be triggered – one to your mobile no and other to your email ID. It's a two-factor authentication process and both OTPs will be different. Enter both the OTPs in relevant sections and click on "Verify OTP" to get your NPS account opened.

Home Products Services Too	s & Calculators Transactions	🕈 🔐 abcd 😝
National Pension System		
New Account Opening		
	Verify OTP         Moder to complete the Application process of MPS, kindly provide autoencides.         OTP on Moder*         Enter OTP on Models         OTP on Email •         Enter OTP on Email 0>         Resend OTP @f: 53         You have 2 attempts left for resending opt	
		Did you know ?

21. On successful PRAN generation, you will see the following screen. Your will also receive communication from CRA & Life99

Home	Products	Services	Tools & Calculators	Transactions	• 😜	soumya 🕃
New Acco	ount Ope	ning				
			Your PRAN 400020	054788 is now successfully generated. An email has been sent on your registered email ID with e-PRAN card. Download Filled Application Form		Citore X  Sumit Shukla CEO HOP'O Pension  Did you know ?  You can now protect your family and get tax deduction sup to Rs. 1.5
						akh för the premiums paid on Term insurance (covering COVID- 19). Enjoy a hassle free buying experience exclusively on Life99.
						Did you know ?



Please note the following:

1. User gets 3 attempts for OTP Authentication, in case the OTP authentication fails, you will see the following screen. In such a case, user can initiate a fresh application for NPS by clicking on 'Click here' in the screen below (redirection to KFintech)

C Secure https://dev.life99.in/portal/employee	Inpsbuy		아 ☆ 🗉 📿
Home Products Services		ଂ 😭	UserA 😩
National Pension System			
New Account Opening			
	(!)		
	eSigned Failed		
	Thank you for applying to Corporate NPS through HDFC Pension POP. Since your OTP validation has failed.		
	Please proceed to Click Here to complete your journey online or check your email for further steps on how to complete the journey offline.For any assistance, please		
	connect with HDFC Pension Relationship Manager mapped with your company.		
	Download Filled Application Form		
			Sumit Shukla CEO HDFC Pension
			Did you know ?
			You can now protect your famil and get tax deductions upto Re
			lakhs for the premiums paid or Term Insurance (covering COV
			19). Enjoy a hassle free buying
			experience exclusively on Lifes
			experience exclusively on Life9

2. Point of Contact - You can write/connect with following point of contacts in case of any issues. Please ensure to share customer's mail id and mobile number which was used while registering and snapshot of the error faced in the mail sent to the point of contact for faster resolution

For general queries regarding NPS, please reach out to your respective RMs	NPS RM
For issues faced on the Life99 portal	customercare@life99.in